ARL-0603URC-100mcd

FEATURES

- Package in 8mm tape on 7" diameter
 reel
- Compatible with automatic placement
 equipment
- Compatible with infrared and vapor
 phase reflow solder process
- Mono-color type
- Pb-free

DESCRIPTIONS

- The 0603 SMD LED is much smaller than lead frame type components thus enable smaller board size, higher packing density, reduced storage space and finally smaller equipment to be obtained
- Besides, lightweight makes them ideal for miniature applications. etc

APPLICATIONS

- Automotive: backlighting in dashboard and switch
- and backlighting in telephone and fax

Flat backlight for LCD, switch and symbol

- oard and switch •
- Telecommunication: indicator
- General use

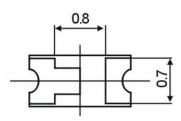
USAGE NOTES

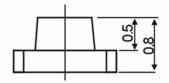
- Surge will damage the LED
- When using LED, it must use a protective resistor in series with DC current about 20mA

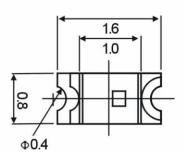
Device Selection Guide

LED Part No.		Lens Color	
	Material	Emitted Color	Letis Coloi
ARL-0603URC-100mcd	AlGaInP	Red	Water clear

PACKAGE DIMENSIONS







NOTES

- Other dimensions are in millimeters, tolerance is 0.25mm except being specified.
- Protruded resin under flange is 1.5mm Max LED.
- Bare copper alloy is exposed at tie-bar portion after cutting.

Absolute Maximum Rating (Ta=25°C)

Parameter	Symbol	Absolute Maximum Rating	Unit
Forward Pulse Current	I _{FPM}	100	mA
Forward Current	I _{FM}	30	mA
Reverse Voltage	V _R	5	V
Power Dissipation	P _D	140	mW
Operating Temperature	Topr	-40 ~+80	°C
Storage Temperature	Tstg	-40 ~+100	°C
Soldering Heat (5s)	Tsol	260	°C





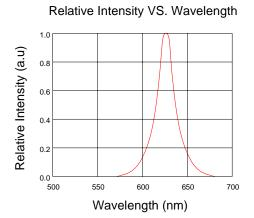
Electro-Optical Characteristics (Ta=25 °C)

Parameter	Symbol	Min.	Тур.	Max.	Unit	Test Condition
Luminous Intensity	lv	90	100	110	mcd	IF=20mA
Viewing Angle	2 θ _{1/2}	120		140	Deg	(Note 1)
Peak Emission Wavelength	λρ	620	630	635	nm	IF=20mA
Spectral Line Half-Width	Δλ	15	20	25	nm	IF=20mA
Forward Voltage	V _F	1.9		2.3	V	IF=20mA
Reverse Current	I _R			10	μA	VR=5V

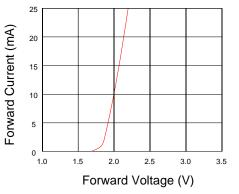
Note:

- Luminous intensity is measured with a light sensor and filter combination that approximates the CIE eye-response curve.
- $\theta_{1/2}$ is the off-axis angle at which the luminous intensity is half the axial luminous intensity.

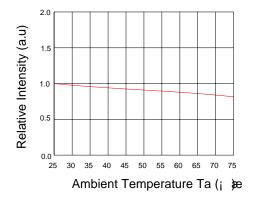
TYPICAL ELECTRO-OPTICAL CHARACTERISTICS CURVES



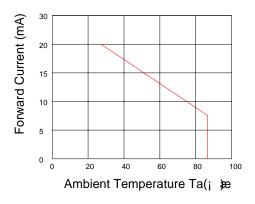
Forward Current VS.Forward Voltage



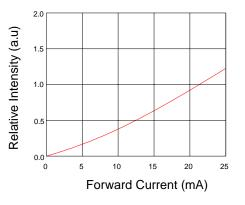
Relative Intensity VS. Ambient Temp



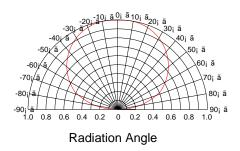
Forward Current VS.Ambient Temp.



Forward Current VS.Relative Intensity



Radiation Characteristics



PRECAUTIONS FOR USE

1. Over-current-proof

Customer must apply resistors for protection, otherwise slight voltage shift will cause big Current change(Burn out will happen)

- 2. Storage
 - 2.1 Do not open moisture proof bag before the products are ready to use
 - 2.2 Before opening the package, the LEDs should be kept at 30°C or less and 90%RH or less
 - 2.3 The LEDs should be used within a year
 - 2.4 After opening the package, the LEDs should be kept at 30°C or less 70%RH or less
 - 2.5 The LEDs should be used within 168 hours(7 days)after opening the package
 - 2.6 If the moisture absorbent material(silica gel)has faded away or the LEDs have exceeded the Storage time, baking treatment should be performed using the following conditions Baking treatment:60±5°C for 24 hours
- 3. Soldering Condition
 - 3.1 Pb-free solder temperature profile
 - 3.2 Reflow soldering should not be done more than two times
 - 3.3 When soldering, do not put stress on the LEDs during heating
 - 3.2 After soldering, do not warp the circuit board
- 4. Soldering Iron

Each terminal is to go to the tip of soldering iron temperature less than 280°C for 3 seconds within once in less than the soldering iron capacity 25W. Leave two seconds and more intervals, and do soldering of each terminal. Be careful because the damage of the product is often started at the time of the hand solder

5. Repairing

Repair should not be done after the LEDs have been soldered. When repairing is unavoidable, a double-head soldering iron should be used (as below figure). It should be confirmed beforehand whether

5.1 the characteristics of the LEDs will or will not be damaged by repairing

